

CareAffiliate[®] Guide

Using CareAffiliate at www.tricare-west.com

Use this guide to assist you in using CareAffiliate – Health Net Federal Services, LLC's (HNFS') online referral and authorization submission tool for the TRICARE West Region. Use CareAffiliate for both outpatient and inpatient requests.

All TRICARE West Region referral and authorization requests must be submitted online.

Remember ... Not all specialty services require a referral or authorization. Use our online **Prior Authorization, Referral and Benefit** (PARB) tool, our **Ancillary Services Approval Requirements** tool, and our **Benefits A–Z** pages to quickly and easily determine whether an HNFS approval is needed. If the service doesn't require HNFS approval, then there's nothing to submit. You can print your results from PARB for your patient files.

Table of Contents

Section 1: Getting Started	. 2
Section 2: Submit a Request	3
Section 3: Generic Request Types/Adding Codes	. 9
Section 4: Adding Notes, Attachments and Assessments	10
Section 5: Checking Status 1	13
Addendum: Request Type GuideA	1۱

Section 1: Getting Started

To use this tool, you'll first need to log in to **www.tricare-west.com**, as requests submitted are tied to the provider Tax Identification Numbers (TINs) associated with your **www.tricare-west.com** account.

Helpful tips

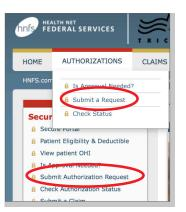
- Use Google Chrome or Microsoft Edge for best results.
- Clear all cookies.
- 1. Log in to the secure provider portal. If you do not yet have a username/password, click the "Register" link to learn more.



Note: Passwords expire after 365 days. To set a new password, just follow the change password prompts.

2. Click on Submit Authorization Request.

Locate this link in the **Secure Tools** box in the left navigation pane and in the **Authorizations** tab drop-down menu. Both links take you to the same place.



3. You will be re-directed to CareRadius. CareRadius is a sub-set of CareAffiliate.

> Please wait You will be signed into Care Radius momentarily

Why Tax Identification Numbers are Important

Account
Update Contact Information
Manage Preferences
Manage TIN
Change Password
Back To Secure Provider Page

Your web registration account is linked to your provider Tax Identification Number or TIN. Without this link, you will be unable to select a requesting provider within CareAffilate and therefore, be unable to submit the request.

To determine which TIN your registration is linked to, go to the top or left navigation and click on **My Account** > *Manage TIN* to display the provider TIN or TINs that are linked to your account. From here, you can also add additional TINs to your account. Just like when you initially registered on the website, to add TINs you'll need two claim or authorization numbers.



Section 2: Submit a Request

Here are some tips to keep in mind:

- There are multiple ways to search: magnifying glass icon, drop-down menus, "type-ahead" fields, and "wild card" searches using asterisks.
- Certain fields, such as member and requesting provider, have links displayed to the left that allow you to view more details.
- Fields outlined in orange are required fields. If a field is grayed out, it means it is locked and cannot be edited.
- 1. Click on Submit Authorization Request.



2. Search for a member. Click on the magnifying glass symbol to start your search.

Authorizations		
General Information	~	
Member ID	Click Look Up icon>	
Name		
Request Type		<u>م</u>

3. Enter in the patient's information. All fields are required.

Tip: Be sure to enter the patient's date of birth in the 2-digit month, 2-digit day and 4-digit year format.

Member Search	×
Sponsor SSN / Patient DBN	Ex. SSN:123456789 or DBN:12345678911
Patient Last Name	
Patient First Name	
Patient Date of Birth	
Search	Clear Cancel

4. Select the beneficiary.



5. Verify the beneficiary information by clicking on "Member ID." If changes are required, refer to step 21.

General Information Member ID Member ID Name Last Name, First Name Request Type	Details 🗙
Name Last Name, First Name Member D	letails 🗸
Request Type	
Date of B	nber Last Name, First Name Birth 01/01/01 Ider MALE
Contact Name Last Name, First Name	ress Street address City, State, ZIP City, State, ZIP City, State, ZIP City, State, ZIP City, State, ZIP City, State, ZIP City, State, ZIP Sponsors and Family Members
Requesting Group Use for all Requested Services	ates MM/DD/YYYY - MM/DD/YYYY 🦽

6. Enter the request type. Request types are templates created by HNFS for referral and authorization submissions. Each request type has specified codes/code ranges that will pre-populate in the request.

Tip: Do not use "Evaluate and Treat" request types for therapies (for example, physical therapy) or mental health services.

Authorizations			
General Information			
Member ID	1111111111-1111111111	Q	
Name	Last Name, First Name		
Request Type			Q

The easiest way to find the appropriate request type is by using the **Request Types** charts.

Request Types The associated codes/code ranges, number of visits, and duration of the authorization will populate based on the request type selected. To view the different request type tables, Request Type Description Included CPT[®] Code(s) **Approval Duration** click on the appropriate category: 180 days for ADSMs 365 days for non-ADSMs Outpatient specialty referrals Evaluate and Treat Specialty Referral 99202-99205, 99211-99215, 99242-99245 P1 (provider to provider) Evaluate Only Specialty Referral 99202-99205, 99211-99215, 99242-99245 P3 180 days **Outpatient authorizations** 99202-99205, 99211-99215, 99242-99245 P6 Oncology – Evaluate and Treat Spec Ref 365 days - physical health 360 days for codes 99211-99215 - behavioral health Pre/Post Transplant 99211-99215, 99242-99245 P58 90 days for codes 99242-99245 Durable medical equipment (Sample) Inpatient authorizations Also see Section 3: Request Types/Adding Codes.

Below are two ways to search for a request type.

a. Type the request type description into the **Request Type** box and select the appropriate request type. (For example, start typing the word "evaluate" and a drop-down menu will display.)

AST NAME, FIRST NAME • MALE • AGE				
General Information				
<u>Member ID</u>	1111111111-1111111111	Q		
Name	Last Name, First Name			
Request Type	Evaluate			
	Evaluate and Treat Specialty F	Referral 🔶		
Requester	Evaluate Only Specialty Refer	ral		
Contact Name Contact Phone	Ref			
Contact Phone				

b. When the Request Type Description window pops up, all request types available will appear automatically. However, you can still search for the needed request type. If you aren't sure what request type you need based on the request type charts, click on the magnifying glass to display the **Request Type** Selection search box.

Request Type Select	tion			×
Request Type Description Procedure Specialty				
Show Inpatient Only				
Show Behavioral Health / (Substance Abuse only				
	Search	Clear	Cancel	

Click on the magnifying glass to the right of the **Procedure** box. Another box will appear; enter in a CPT[®], NDC, or HCPCS code in the **Code** box and click the **Search** button to view a description and/or select the procedure. If the code you entered is included in one of our request types, those request types will be displayed and you can choose the appropriate option. If a request type does not display, you must then choose an appropriate generic request type. (See Section 3: Generic Request Types/Adding Codes)

5

General Information <u>Member ID</u> 111111111111111111111

7.

8.

Section 2: Submit a Request (continued)

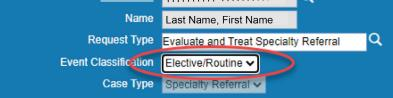
Review the profile validation message (if applicable).

They may require you to do additional actions prior to

Pay close attention to these types of messages!

submitting your requests.

Select the event classification.



 Profile Validation
 X

 Service #1 in the request profile "3 in 1 Commode" has caused the following service-level validation message:

 Place of Service / Service Alert: Clinical justification for Urgent or Emergent priority must be noted or attached.

 Do you wish to continue using this request profile?
 Yes

Tip: Use **Elective/Routine** when care is needed within the four-week TRICARE specialty care access standards. Nearly all referral requests are routine unless the patient needs care in less than 72 hours; use **Urgent** when care is needed within 24–72 hours; and use **Emergency** when care is needed within 24 hours or less.

9. Input your phone number in the "Contact Phone" field. The contact information included here is the contact information of the person who is submitting the request.

Requester		
Contact Name	TrainerTen, CareAffiliate	
Contact Phone	955-555-5555	
Requesting Provider/Facility		م. ا
Requesting Group		م ا
	Use for all Requested Ser	vices

10. Select a requesting provider/facility or group. Start by clicking on the magnifying glass.



Tip: "Provider/Facility" = individual provider, "Group" = medical group (includes DME, home health and laboratory providers). You only need to enter provider/facility OR group for outpatient specialty referrals.

11. Search for the requesting provider by TIN, name, or other filters to narrow your search. All the TINs associated with your web account will display. (See "Why Tax Identification Numbers are Important" on page 2.)

Provider Loc	ation Search		×
Provider Type	(None) *	City	
Provider ID		State	
Name		Postal Code	
Other ID		Date Valid	
ID Type	(None) *	Contract Only	
Specialty Group		_	
	Search	n Clear Cancel)

6

12. Select a requesting provider location. Choose from the drop-down menu or use other filters to narrow your search.



Once you select a record, the provider information will populate.

Requester				
Contact Name	TrainerTen, CareAffiliate			
Contact Phone	555-555-5555			
Requesting Provider/Facility	111111-11111-11111 - DOE	, JANE (123 MAIN ST., CHI 🔾		
Requesting Group		Q		
✓ Use for all Requested Services				

Tip: If the requesting provider is also going to be the servicing provider, check the "Use for all Requested Services" box.

13. Enter the diagnosis. Enter in your ICD-10 code or click on the magnifying glass if you don't have a code.

Diagnoses				
	Diagnosis	Code	Description	٩
	Diagnosis	Code	Description	q
	Diagnosis	Code	Description	Q
	Diagnosis	Code	Description	Q

Always select ICD-10 codes, even if ICD-9 codes show in the drop-down menu or search results.

Ivee	Code	Description
ICD10	G47.3	Sleep apnea
ICDIO	G47.30	Sleep apnea, unspecified

Tip: CareAffiliate lets you add up to four diagnosis codes, with the first diagnosis considered to be primary. If there are additional codes, enter them in the Notes feature in the left navigation blue section.

14. Select a service line from the left navigation blue section.

The request type selected determines the number and type of service lines shown.



7

15. Search for the servicing provider (if different from the requesting provider). Start by clicking on the magnifying glass.



Tip: If you don't have a servicing provider in mind, HNFS can help you locate one by typing in a specialty description in the provider specialty section.

16. Use the TIN, name or other filters to narrow your search.

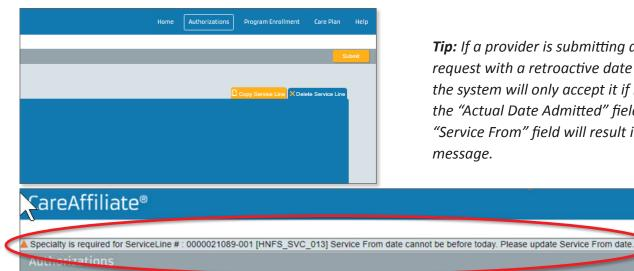
Provider Location Search				
Provider Type	(None) *	City		
Provider ID		State		
Name		Postal Code		
Other ID		Date Valid		
ID Type	(None) ×	Contract Only		
Specialty Group				
	Search	Clear Cancel]	

17. Enter the specialty.



Tip: You MUST enter the servicing provider's specialty for each service line.

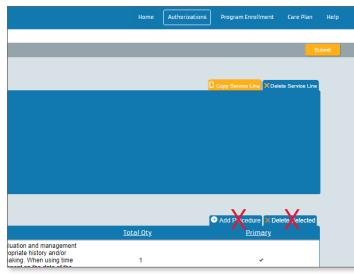
18. For inpatient only.



Tip: If a provider is submitting an inpatient request with a retroactive date of service, the system will only accept it if it is entered into the "Actual Date Admitted" field. Using the "Service From" field will result in an error message.

Section 2: Submit a Request

19. Repeat for additional service lines.



Tip: CareAffiliate has several copy shortcut functions like **copy service** and **copy provider** when entering requests with multiple service lines. To avoid delays in processing requests, do not add a generic request type to a non-generic request type.

Example: Office visits should be sent as a separate request from a surgical procedure. Non-generic request types are pre-populated templates specifically designed by HNFS.

20. Review the procedure codes/code ranges covered under each service line.

Keep in mind:

- The Edit, Add Procedure and Delete Selected functions <u>cannot be used</u> with most request types. (See Section 3: Generic Request Types/Adding Codes).
- The **servicing** provider will determine if additional services are needed and submit any required authorization request to HNFS (*Tip: Most diagnostic services and office procedures do not require a separate authorization*).

Proced	ure Infor	mation					Add Procedure Delete Selected
•			<u>Type</u>	Procedure Low	Procedure High	<u>Total Qty</u>	Primary
•	,	<u>Edit</u>	CPT	management of a new patient, which requires a medically appropriate history and/or examination and straightforward medical decision	99205- Office or other outpatient visit for the evaluation and management of a new patient, which requires a medically appropriate history and/or examination and high level of medical decision making. When using time for code selection, 60-74 minutes of total time is spent on the date of the encounter.	1	*

21. Add notes and/or attachments, if applicable.

The assessment function can be used to recommend provider demographic updates or update the beneficiary's address. (See Section 4: Adding Notes, Attachments and Assessments)

Note: Requesting demographic updates using the assessment feature will only update the information for the request being submitted. Providers should use the Update Demographics tool to make permanent changes. Beneficiaries must update their record in the Defense Enrollment Eligibility Reporting System to make permanent changes.

Notes	(0)
Assessment	(0)
Attachments	(0)

22. Submit your request.



Section 3: Generic Request Types/Adding Codes

Q: When should I select a generic request type?

A: You should only select a generic request type if the codes you are searching for do not fall within one of our request type templates.

Q: How do I know which request types are generic?

A: Generic request types generally have the word "generic" in the description. To help, we've notated all generic request types in the tables at the end of this guide with an asterisk.

General Information	
<u>Member ID</u>	<u>111111111-111111111</u> Q
Name	Last Name, First Name
Request Type	dme pur
Event Classification	Outpatient DME Purchase and Med Supplies
Case Type	Generic

CPM Machine – Knee	E0935	P54
CPM Machine – Other	E0936	P65
DME Purchase and Med Supplies Generic (Outpatient)*	*generic request type (enter codes manually)	P108
DME Rental and Med Supplies Generic (Outpatient)*	*generic request type (enter codes manually)	P107
Insulin Pump Purchase and Pump Supplies	E0784, A4222, A4231-A4232	P15P

Q: How do I add the codes I want approved to my request?

A: From the service line section, follow these steps:

- Select a service line from the left navigation blue section. The request type selected determines the number and type of service lines shown.
- 2. Click on Edit in the Procedure Information section. *Tip:* The Add Procedure function will remain disabled. Use the Edit function only.

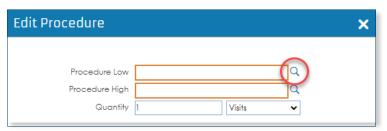
Authorization	Request
Service 1	

Home/ Durable Medical Equipment Purchase

F	Procedure Information				
					🕀 Add Procedure 🗙 Delete
	•	<u>Type</u>	Procedure Low	Procedure High	<u>Primary</u>
1	Edit	СРТ	59400 - Vaginal Delievery	59622 - Cesarean delivery only, following attempted vaginal delivery after previous cesarean delivery; including postpartum care	~

3. Enter the code/code ranges.

Use the magnifying glass if you need to perform a search.



Q: What if I want to add codes to a non-generic request type?

A: This function is not allowed. Remember, non-generic request types are pre-populated templates specifically designed by HNFS according to TRICARE policy.

Section 4: Notes, Assessments and Attachments

<u>Notes</u>

Use the **Notes** feature to provide HNFS with additional information about your request, such as clinical information in support of urgent requests.

1. Click on Notes.

Notes	(0)
Assessment	(0)
Attachments	(0)

2. Type in the Add box. What you type in will automatically save.

Notes	
Add	AB5

 Only click Submit button in the upper right corner if you are done with the Notes, Assessments, Attachments section. Once you hit the Submit button, your submission will complete.

Submit

Assessments

Use the **Assessment** feature to suggest patient and provider demographic updates and to supply rationale for requesting a non-network servicing provider.

1. Click on Assessment.



2. Click on Launch Assessment.



Section 4: Notes, Assessments and Attachments (Continued)

3. Complete the appropriate fields.

Tip: The *Assessment* feature also allows you to type in clinical documentation notes, but you do not need to repeat information put in the *Notes* section.

Submit Member Contact Information Change MET	
Do you have a member address or phone change to apply to this request?	
(None)	•

4. Click the Complete button.



5. Only click Submit button in the upper right corner if you are done with the Notes, Assessments, Attachments section. Once you hit the Submit button, your submission will complete. ▶

Submit

Attachments

Use the Attachments feature to add supporting clinical documentation, such as Letters of Attestation.

1. Click on Attachments.



2. Click on Add File.



Section 4: Notes, Assessments and Attachments (Continued)

3. Navigate to the file you wish to upload.

💿 Open				×
\leftarrow \rightarrow \checkmark \uparrow	> This PC > Windows (C:) > Clinical Notes	ٽ ~		otes
Organize 🔻 Ne	ew folder			
📌 Quick access	▲ Name	Date modified	Туре	Size
Desktop	patient-notes	1/13/2021 9:30 AM	Text Document	0 KB
Downloads				
Documents	*			
E Pictures	A.			
	~ <			>
	File name: patient-notes	~	All Files	~
			Open	Cancel .:

4. Upload the file to CareAffiliate.

Attachments		Add File @ Upload File(s)
<u>File Name</u>	<u>CDA Title</u>	Date/Time Attached File Size Status
* patient-notes.jpg		521 KB Pending Attachment Delete
Description: Put info here that explains what you are attaching		

5. Only click Submit button in the upper right corner if you are done with the Notes, Assessments, Attachments section. Once you hit the Submit button, your submission will complete. ▶



Section 5: Checking Status

1. Navigate to the **Authorizations** screen and either search by Member ID or reference number.

CareAffiliate®					Home Autho	rizations Program Enrollment Care Plan Help
						Welcome Joshua Marshall <u>Loo Out</u>
Authorizations						arch Existing Records New Authorization Clear
Search Criteria 🔨						
Member ID <u>Click Look Up</u> Name	p icon> Q		Reference # 000000 UIN			
Requesting Provider ID Click Look Up	p icon> Q		Diagnosis Code	Description Q		
Name Requesting Group ID Click Look Up	p icon> Q		Procedure	Q		
Name	p icon>		Place of Service (Any)	▼		
Location			Service			
Include loc	cation as criteria		Service Dates From T	0		
Servicing Provider ID Click Look Up	p icon> Q		Submission Dates From T	0		
Name Somicing Group ID	n iron> Q					
Servicing Group ID Click Look Up Name	o icon>		Status (Any)	~		
Location						
Include loc	cation as criteria					
Servicing Facility ID	Q					
Name Location						
	cation as criteria					
Reference # There are no records to display.	Authorization #	Member ID	Member Name	Member DOB	Status	Diagnosis
inere are no records to display.						

2. Select the authorization returned by the search results.

CareAffiliate®					Home	Authorizations	Program Enroll	ment Care	Plan Help
								Welcome Joshu	ua Marshall <u>Log.Out</u>
Authorizations						Search Existing F	Records Net	w Authorization	Clear
Search Criteria 🔨									
Member ID Click Look Up Icon> Q		Reference #	012345						
Name		UIN							
Requesting Provider ID <u>Click Look Up Icon></u>		Diagnosis	Code Description						
Requesting Group ID Click Look Up icon> Q		Procedure		2					
Name		Place of Service Service	(Any) V						
Location									
Include location as criteria Servicing Provider ID Click Look Up Icon -> Q		Service Dates From	То						
Name		Submission Dates From	То						
Servicing Group ID Click Look Up Icon> Q		Status	(Any) 🗸						
Location									
Include location as criteria									
Servicing Facility ID									
Name									
Location Include location as criteria									
Reference Authorization #	Member ID 11111111111-11111111111	Member Name Last Name, First Name	Member DOB 01/01/01	Status Pended	Diagnosis G47.33 Obstructive sleep	anea (adlt)(n	ed)		
012043		Last Hame, First Hame	01101101	1 GINEU	047.00 Obstructive sleep	anca (aut)(p	cu)		

Section 5: Checking Status (Continued)

3. View the authorization status. You can monitor the status by logging in to CareAffiliate and/or print a copy of this page for your records. HNFS will notify you if additional information is needed.

CareAffiliate®	
LAST NAME, FIRST NAM	E • MALE • AGE • Reference #123456 (Pended)
Keturn To Search	
	General Information
Authorization Request	Member ID 11111111111111111
Service 1 - (Pended)	Name Last Name, First Name
Outpatient/ Office Visit Professional	Request Type Evaluate and Treat Specialty Referral
	Event Classification Elective/Routine
	Case Type Specialty referral
Service 2 - (Pended) Outpatient/	Requester
Office Visit Professional	Contact Name Last Name, First Name
	Contact Phone (123) 456-7890
Service 3 - (Pended) Outpatient/	Requesting Provider/Facility 12345-67890-0000 - DOE, JANE
Office Visit Professional	Diagnoses
	Diagnoses
Notes (O)	Diagnosis ICD10-G47.33 Obstructive sleep apnea (adult) (pedia
Assessment (0)	
Attachments (1)	



What is a request type?

Request types are templates created for use with Health Net Federal Services, LLC's (HNFS) online referral and authorization submission tools, available at **www.tricare-west.com** > *Provider*. Each request type has been developed by HNFS in accordance with the TRICARE manuals.

When a request type is selected, the associated codes/code ranges, number of visits, and duration of the authorization will pre-populate on the request.

Table of Contents

Outpatient Specialty Referral	. 2
Outpatient Authorizations	
Physical Health	. 3
Behavioral Health	. 6
Durable Medical Equipment	. 7
Inpatient Authorizations	. 8

Outpatient Specialty Referral Request Types

Description	Included CPT [®] Code(s)	Request Type	Approval Duration
Evaluate and Treat Specialty Referral	99202–99205, 99211–99215, 99242–99245	P1	180 days for ADSMs 365 days for non- ADSMs
Evaluate Only Specialty Referral	99202–99205, 99211–99215, 99242–99245	Р3	180 days
Oncology – Evaluate and Treat Spec Ref	99202–99205, 99211–99215, 99242–99245	P6	365 days
Pre/Post Transplant	99211–99215, 99242–99245	P58	360 days for codes 99211–99215 90 days for codes 99242–99245
Routine Eye Examination	92002–92015	P63	90 days
Second Opinion	99202–99205, 99211–99215, 99242–99245	P5	90 days
Specialty Referral Extension	99211–99215	P4	180 days, dependent on initial episode of care date

ADSMs = active duty service members

Request types, descriptions and corresponding codes are subject to change.

Outpatient Authorization Request Types

Physical Health

The Approval Duration column shows HNFS' standard authorization time frames. However, if the PCM's specialty referral is still valid (see p.2 for referral durations), servicing providers should request a date extension using the online **Authorization Change Request Form** rather than asking the PCM for a new referral. (Exception: For physical, speech and occupational therapy, and applied behavior analysis [ABA] and Extended Care Health Option [ECHO] services, please submit a new authorization request to HNFS.)

Description	Included CPT [®] , NDC, HCPCS Codes	Request Type	Approval Duration
ACD ABA Initial Assessment Authorization	97151	P174	45 days
ACD Outcome Measure Authorization	97151, 97151, 97151	P175	365 days
ACD ABA Treatment Authorization	97151, 97153, 97155, 97156, 97157, 97158, 99366, 99368	P177	180 days
ACD ABA Discharge Report Submission	99199	P178	1 day
Acupuncture	97810	P163	90 days
Adjunctive Dental*	*generic request type (enter codes manually)	P127	180 days
Air Ambulance Services	A0430–A0431	P116	14 days
Allergy Services	95004, 95017–95117	P9	180 days
Ambulance Services	A0999	P10	14 days
Audiology	92550, 92552–92557, 92563–92584, 92588	P11	90 days
Breastfeeding Counseling	99401–99404, 99411-99412	P159	365 days
Cardiac Rehabilitation	93797–93798	P12	180 days
Cardiovascular Testing	78472–78473, 78481–78483, 93000–93010, 93015–93018, 93224–93229, 93303–93308, 93320–93325, 93350–93352, 99202–99205, 99211–99215, 99242–99245	P121	365 days
Chiropractic Care	98940–98943	P14	90 days
Colonoscopy	45300–45392, 44388–44388, 99202–99205, 99211–99215, 99242–99245	P43	365 days
Custodial Care Home	99600	P165	30 days
Dental Anesthesia	41899, 00170	P101	180 days
Dental/Adjunctive Dental Svc Data Entry	D9310, 992202–92205, 99242–99245	P22	180 days
Diabetic Education	G0108–G0109	P23	180 days
Diabetic Eye Exam	92082, 92250, 99203–99204	P114	90 days
Dialysis	90935	P60	90 days
Doula/Childbirth Support Services	59899, 99509	P180	270 days
Emergency Room Visit	99281–99285	P44	5 days after and 15 days prior to the date of service
Global OB	59400–59622	P76	11 months
Global OB ICD-10	59400–59622	P126	11 months
Hippotherapy	S8940	P124	180 days
Home Health Infusion Therapy*	99601–99602 *generic request type (can also enter codes manually)	P28	90 days for codes 99601–99602 180 days for all others
Home Health Basic Benefit Under PPS	0023	P26	60 days
Hospice	0651–0657, 0551, 0561, 0571	P46A	90 days
Hourly Skilled Nursing	99347	P48	90 days
Injection, Epidural (Cervical or Thoracic)	62320–62321, 77003	P30	90 days
Injection, Epidural (Lumbar or Sacral)	62322–62323, 77003	P31	90 days
Injection, Facet Joint (Cervical or Thoracic)	64490–64492	P32	90 days
Injection, Facet Joint (Lumbar or Sacral)	64493–64495	P33	90 days
Injection, HPV	90649	P29	180 days
Integrated Disability Evaluation	99456	P111	180 days

	10021–10021, 19000–19001, 19081–19086, 19100–19101, 76641–76642, 76942–76942, 77002, 77002, 77011, 77012, 77021, 77021	D101	265 days
Mammogram/Breast Biopsy	77002–77002, 77011–77012, 77021–77021, 77065–77066, 99202–99205, 99211–99215 99242–99245	P181	365 days
Maternity Ultrasounds	76801–76817	P34	90 days
MRI Brain	70544–70544, 70551–70554	P182	365 days
MRI Chest	71550–71555	P183	365 days
MRI Lower Extremity	27093–27096, 27648–27648, 73525–73525 73580–73580, 73615–73615, 73718–73723 77002–77002, 77012–77012	P184	365 days
MRI Orbit Face	70540–70543	P186	365 days
MRI Pelvis	72195–72197	P187	365 days
MRI Spine	72141–72148, 72156–72158, 72195–72195	P188	365 days
MRI Upper Extremity	23350–23350, 24220–24220, 25246–25246 73040–73040, 73085–73085, 73115–73115 73218–73223, 77002–77002, 77012–77012	P185	365 days
Non-USFDA LDTs Demo*	*generic request type (enter codes manually)	P162	60 days
Nutritional Counseling	97802–97804, G0270–G0271	P24	90 days
Observation Stay	G0378–G0379	P35	10 days
Occupational Therapy – Acute Injuries	97165, 97167–97168, 97010, 97016–97024, 97028, 97033–97036, 97110–97124, 97140–97150, 95851–95852, 97530, 97535	P36A	120 days
Occupational Therapy – Post Op Care	97165, 97167–97168, 97010, 97016–97024, 97028, 97033–97036, 97110–97124, 97140–97150, 95851–95852, 97530, 97535	P36B	150 days
Occupational Therapy – Long Term Conditions	97165, 97167–97168, 97010, 97016–97024, 97028, 97033–97036, 97110–97124, 97140–97150, 95851–95852, 97530, 7535	P36C	180 days
Opioid Replacement Therapy (ORT)	0912–0913	P152	180 days
Osteopathic Manipulation	98925–98929	P37	90 days
Outpatient Infusion Therapy or Medication Administration*	*generic request type (enter codes manually)		90 days
Outpatient PH Medical Procedure*	*generic request type (enter codes manually)	P106	180 days
Outpatient PH Surgical Procedure*	*generic request type (enter codes manually)	P105	180 days
Physical and Occupational Therapy – Acute Injuries	97165–97168, 97010, 97016–97024, 97028, 97033–97036, 97110–97124, 97140–97150, 97161–97164, 97010, 97016-97024, 97028, 97033–97036, 97110–97124, 97140–97150, 95851–95852, 97530, 97535	P125A	120 days
Physical and Occupational Therapy – Post-Op Care	97165–97168, 97010, 97016–97024, 97028, 97033–97036, 97110–97124, 97140–97150, 97161–97164, 97010, 97016-97024, 97028, 97033–97036, 97110–97124, 97140–97150, 95851–95852, 97530, 97535	P125B	150 days
Physical and Occupational Therapy – Long-Term Conditions	97165–97168, 97010, 97016–97024, 97028, 97033–97036, 97110–97124, 97140–97150, 97161–97164, 97010, 97016-97024, 97028, 97033–97036, 97110–97124, 97140–97150, 95851–95852, 97530, 97535	P125C	180 days
Physical Therapy – Acute Injuries	97161–97164, 97010, 97016–97024, 97028, 97033–97036, 97110–97124, 97140–97150, 95851–95852, 97530, 97535	P38A	120 days
Physical Therapy – Post-Op Care	97161–97164, 97010, 97016–97024, 97028, 97033–97036, 97110–97124, 97140–97150, 95851–95852,97530, 97535	P38B	150 days
Physical Therapy – Long-Term Conditions	97161–97164, 97010, 97016–97024, 97028, 97033–97036, 97110–97124, 97140–97150, 95851–95852, 97530, 97535	P38C	180 days
Pulmonary Rehabilitation	G0237–G0238	P13	90 days
Pulmonary Rehabilitation Pre/Post Transplant	97161–97163, 97110	P59	30 days for codes 97161–97163 90 days for code 97110

Respite Care for Extended Care Health Option	99600	P47	365 days
Sleep Study	95810–95811	P40	90 days
Sleep Study (Under 6 Years Old)	95782–95783	P123	90 days
Smoking Cessation	96156, 96158–96159, 96164–96165	P62	120 days
Speech Therapy – Acute Injuries	92521–92524, 92507	P39A	120 days
Speech Therapy – Post-Op Care	92521–92524, 92507	P39B	150 days
Speech Therapy – Long-Term Conditions	92521–92524, 92507, 92610	P39C	180 days
Synagis	90378	P67	150 days
Terminal Leave Blanket Authorization	99202–99215, 90791–90792, 99202–99205	P128	This request type is to be used by military hospitals or clinics only
Trigger Point Injections	20552–20553	P41	90 days
Ultrasound Abdominal	76700 –76705, 76770–76775	P189	365 days
Ultrasound Extremity	76881–76882	P190	365 days
Ultrasound Female Pelvic	76830 –76830, 76856–76857	P191	365 days
Ultrasound Infant Hips	76885–76886	P192	365 days
Urgent Care	99202–99205	P45	5 days after and 15 days prior to the date of service
Vestibular Testing	92537–92537, 92540–92544, 92546–92547 99213–99213	P193	365 days
Videoflouroscopic Swallowing Study	74230–74230, 92610–92610	P194	365 days

*= generic request type

Outpatient Authorization Request Types (continued)

Behavioral Health

The Approval Duration column shows HNFS' standard authorization time frames. However, if the PCM's specialty referral is still valid (see p. 2 for referral durations), servicing providers should request a date extension using the online **Authorization Change Request Form** rather than asking the PCM for a new referral.

Description	Included CPT [®] , NDC, HCPCS Codes	Request Type	Approval Duration
			90 days for codes 90791–90792, 99202–99205
Outpatient Therapy (BH)	90791–90792, 90832–90840, 90846–90853, 99211–99215, 90785, 99202–99205	P50	180 days for codes 90832– 90840, 90846–90853, 99211–99215, 90785
Electroconvulsive Therapy (BH)	90791–90792, 90870	P64	90 days for codes 90791–90792
			180 days for code 90870
IOP Psych (BH)	S9480	P156	90 days
IOP Substance Abuse (BH)	H0015	P157	90 days
Medication Assistant Treatment (BH)*	*generic request type (enter codes manually)	P167	180 days
Medication Management (BH)	99202–99215	P51	180 days
Observation Stay (BH)	G0379	P75	10 days
PHP Psych Full Day (BH)	0913	P71	90 days
PHP Psych Half Day (BH)	0912	P73	90 days
PHP Substance Abuse Full Day (BH)	0913	P72	90 days
PHP Substance Abuse Half Day (BH)	0912	P74	90 days
Psychological/Neuropsychological Testing (BH)	90791–90792, 96130–96146	P171	90 days for codes 90791–90792 180 days for codes 96130–96146
Sparvato [®] Esketamine (BH)	G2082–G2083	P173	90 days
Transcranial Magnetic Stimulation (BH)	90791–90792, 90867–90869	P166	90 days for codes 90791–90792 365 days for codes 90867–90869

BH = behavioral health, *= generic request type

Durable Medical Equipment Request Types

The Approval Duration column shows HNFS' standard authorization time frames. However, if the PCM referral is still valid (see p. 2 for referral durations), servicing providers may request a date extension using the online **Authorization Change Request Form** rather than going back to the PCM for a new referral.

Description	Included CPT [®] , NDC, HCPCS Codes	Request Type	Approval Duration
ASV (Adaptive Servo-Ventilation Machine) Purchase and Supplies	E0471, E0562, A7027–A7039, A7046, A4604	P168P	455 days
ASV Rental and Supplies	E0471, E0562, A7027–A7039, A7046, A4604	P168R	455 days
BiPap Purchase and Supplies	E0561–E0562, E0470–E0472, A7030–A7039, A7044–A7046, A4604–A4604	P17P	455 days
BiPap Rental and Supplies	E0561–E0562, E0470–E0472, A7030–A7039, A7044–A7046, A4604–A4604	P17R	455 days
BiPAP Supplies Only	A4604–A4604, A7027–A7039, A7044–A0746, E0470–E0472, E0561–E0562	P17S	455 days
Breast Pump and Supplies – Heavy Duty Hospital Grade	E0604, A4281–A4286, A9999, A9900	P160	90 days for codes E0604 455 days for codes A4281-A4286, A9999, A9900
Breastfeeding Pump and Supplies	E0602–E0603, A4281–A4286, A9999, A9900	P158	455 days
Commode (3 in 1)		P57	455 days
CPAP Standard Purchase and Supplies	E0601–E0601, E0561–E0562, A7027–A7039, A7044–A7046, A4604–A4604	P16P	455 days
CPAP Standard Rental and Supplies	E0601–E0601, E0561–E0562, A7027–A7039, A7044–A7046, A4604–A4604	P16R	455 days
CPAP Portable Purchase and Supplies	E0601, E0562, E1399, A7027–A7039, A7046, A4604	P172P	455 days
CPAP Portable Rental and Supplies	E0601, E0562, E1399, A7027–A7039, A7046, A4604	P172R	455 days
CPAP Supplies Only	A7027–A7039, A7044–A7046, A4604–A4604, E0561–E0562	P155	455 days
CPM Machine – Knee	E0935	P54	21 days
CPM Machine – Other	E0936	P65	21 days
DME Purchase and Med Supplies Generic (Outpatient)*	*generic request type (enter codes manually)	P108	455 days
DME Rental and Med Supplies Generic (Outpatient)*	*generic request type (enter codes manually)	P107	455 days
Insulin Pump Purchase and Pump Supplies	E0784, A4222, A4231-A4232	P15P	455 days
Insulin Pump Rental and Pump Supplies	E0784, A4222, A4231-A4232	P15R	455 days
LVAD	L9900	P61	455 days
Nebulizer	A7003–A7003, A7005–A7005, A7013–A7013 A7015–A7015, E0570–E0570	P195	455 days
Personal Incontinence Supplies	A4520, T4521–T4536, T4539, T4543	P161	365 days
Prosthetics and Orthotics Generic (Outpatient)*	*generic request type (enter codes manually)	P109	180 days
Rolling Walker	E0143	P56	455 days
Synthetic Sheepskin Pad	E0188	P55	455 days
TENS Unit – Purchase	E0720–E0730, A4595, E0731	P113	455 days
TENS Unit – Rental	E0720–E0730, A4595, E0731	P112	455 days
Wheelchair Rental – Basic	K0001, E0990	P18	455 days
Wound Vacuum	E2402, A6550, A7000, A4221, A4222	P21	180 days
*= generic request type			

*= generic request type

Inpatient Authorization Request Types

For use with CareAffiliate[®] only. The Web Authorization/Referral Form (WARF) does not support inpatient requests.

Description	Included CPT [®] , NDC, HCPCS Codes	Request Type	Approval Duration
Bariatric Surgery Laparoscopic Roux-en-Y (Inpatient PH)	43644	P97	30 days
Bariatric Surgery Laproscopic Banding (Inpatient PH)	43770–43774	P98	30 days
Bariatric Surgery Open Roux-en-Y (Inpatient PH)	43846	P100	30 days
Bariatric Surgery Vertical Banding (Inpatient PH)	43842	P99	30 days
BH Admit (Inpatient)	99221	P81	5 days
Chemical Dependency (BH CD) – Detoxification	99221	P83	7 days
Chemical Dependency (BH CD) – Rehabilitation	99221	P84	5 days
C-Section Delivery (Inpatient)	59514	P80	180 days
Custodial Care (Inpatient)	99324	P164	30 days
Double Lung Transplant (Inpatient PH)	32852–32584	P89	365 days
Heart Lung Transplant (Inpatient PH)	33935	P90	365 days
Heart Transplant (Inpatient PH)	33945	P94	365 days
Intestinal Transplant (Inpatient PH)	44135–44136	P93	365 days
Islet Cell Transplant (Inpatient PH)	48160	P92	365 days
Kidney Transplant (Inpatient PH)	50360, 50365, 50380	P86	355 for code 50360 365 for code 50365, 50380
Liver Transplant (Inpatient PH)	47135–47136	P87	365 days
Long Term Acute Care (Inpatient PH)	99221	P104	30 days
Medical Admit (Inpatient PH)	99221	P77	5 days
Pancreas Transplant (Inpatient PH)	48554	P91	365 days
Rehabilitation – Acute (Inpatient PH)	99221	P103	30 days
Residential Treatment Center (BH Inpatient)	99221	P82	5 days
Single Lung Transplant (Inpatient PH)	32851	P88	365 days
Skilled Care (Inpatient PH)	0022	P102	30 days
Stem Cell Transplant Allogeneic (Inpatient PH)	38240	P95	365 days
Stem Cell Transplant Autologous (Inpatient PH)	38241	P96	365 days
Surgical Admit (Inpatient PH)*	*generic request type (enter codes manually)	P78	30 days
Vaginal Delivery (Inpatient)	59409	P79	180 days

BH = behavioral health, PH = physical health, *= generic request type